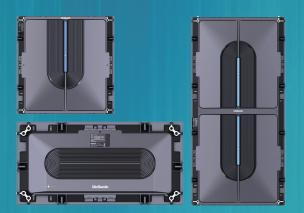
# Untlumin



## **USlimII 1.5**

#### INDOOR SOLUTION

- Three Standard Sizes of Cabinets:
  500 x 1000 | 500 x 500 | 500 x 250mm
- Corner Arc Screen Creates Creative Shapes:
  90° Right Angle, Round-corner Square
  Cylinder, and Wave (Inner & Outer Arcs)
- Easy Maintenance.

### **Mixed Cabinet Installations**

The height and the width of the cabinet can be customized by 500mm x 1000mm cabinets, 500mm x 500mm cabinets and 500mm x 250mm cabinets. With these three different sizes it makes creating a variety of creative shapes possible.



## **Easy Maintenance**



UslimII modules support magnetic front maintenance. Modules, receiving cards, and cables can be maintained from the front, greatly reducing labor and steel structure costs.



After opening the back cover, UslimII's modules, receiving cards and cables can be maintained from the rear.

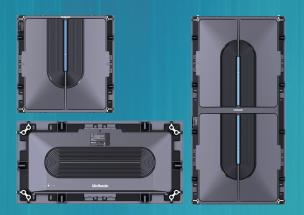






Parameter	Value
Pixel Pitch	1.56mm
LED Type	3-in-1 SMD
Brightness	800 cd/m² (nits)
Pixels Per Panel 4 sizes:	320 x 160px 320 x 320px 480 x 160px 480 x 640px
Pixel Density	409,600 pixels/m <sup>2</sup>
Weight Per Panel 4 sizes:	3.2kg (7.1 lbs) 5.6kg (12.3 lbs) 8.8kg (19.4 lbs) 10.5kg (23.1 lbs)
Module Size	W250mm x 250mm (9.8in x 9.8in)
Panel Size (mm) 4 sizes:	500 × 250 x 39.6   500 × 500 x 39.6 750 × 250 x 39.6   500 x 1000 x 39.6
Curve	0~+5° (Optional, standard is 0°)
Material	Die-cast Aluminum
Ingress Protection	IP50/IP10
Operating Temperature/Humidity	-10°~ +45° / 10~80%RH
Storage Temperature/Humidity	-20°~ +55° / 10~85%RH
Maintenance	Front & Rear
Horizontal / Vertical Viewing Angle	155° / 155°
Color Temperature	2000-9300K Adjustable
Brightness Control	Manual/Automatic
Contrast Ratio	5000:1
Input Power (Max/Typical)	480±10%W/m² / 160±10%W/m²
Processing Depth	14bit
Video Frame Rate	50/60 Hz
Refresh Rate	3840 Hz
Input Voltage	100~240VAC
Input Power Frequency	50~60 Hz
Mounting Configurations	Fixed, Floor-mounted, Hanging
Optional Mounting Configurations	Concave & Convex, Round Shape, Corner Shape

# Unilumin



## **USlimII 1.8**

#### **INDOOR SOLUTION**

- Three Standard Sizes of Cabinets:
  500 x 1000 | 500 x 500 | 500 x 250mm
- Corner Arc Screen Creates Creative Shapes:
  90° Right Angle, Round-corner Square
  Cylinder, and Wave (Inner & Outer Arcs)
- Easy Maintenance.

### **Mixed Cabinet Installations**

The height and the width of the cabinet can be customized by 500mm x 1000mm cabinets, 500mm x 500mm cabinets and 500mm x 250mm cabinets. With these three different sizes it makes creating a variety of creative shapes possible.



## **Easy Maintenance**



UslimII modules support magnetic front maintenance. Modules, receiving cards, and cables can be maintained from the front, greatly reducing labor and steel structure costs.



After opening the back cover, UslimII's modules, receiving cards and cables can be maintained from the rear.

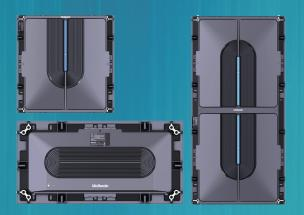






Parameter	Value
Pixel Pitch	1.85mm
LED Type	3-in-1 SMD
Brightness	800 cd/m² (nits)
Pixels Per Panel	
4 sizes:	270 x 135px 270 x 270px 405 x 135px 270 x 540px
Pixel Density	409,600 pixels/m <sup>2</sup>
Weight Per Panel 4 sizes:	3.2kg (7.1 lbs) 5.6kg (12.3 lbs) 8.8kg (19.4 lbs) 10.5kg (23.1 lbs)
Module Size	W250mm x 250mm (9.8in x 9.8in)
Panel Size (mm) 4 sizes:	500 × 250 x 39.6   500 × 500 x 39.6 750 × 250 x 39.6   500 x 1000 x 39.6
Curve	0~+5°(Optional, standard is 0°)
Material	Die-cast Aluminum
Ingress Protection	IP50/IP10
Operating Temperature/Humidity	-10°~ +45° / 10~80%RH
Storage Temperature/Humidity	-20°~ +55° / 10~85%RH
Maintenance	Front & Rear
Horizontal / Vertical Viewing Angle	155° / 155°
Color Temperature	2000-9300K Adjustable
Brightness Control	Manual/Automatic
Contrast Ratio	5000:1
Input Power (Max/Typical)	420±10%W/m² / 140±10%W/m²
Processing Depth	14bit
Video Frame Rate	50/60 Hz
Refresh Rate	3840 Hz
Input Voltage	100~240VAC
Input Power Frequency	50~60 Hz
Mounting Configurations	Fixed, Floor-mounted, Hanging
Optional Mounting Configurations	Concave & Convex, Round Shape, Corner Shape

# Unilumin



## **USlimII 2.5**

#### INDOOR SOLUTION

- Three Standard Sizes of Cabinets:
  500 x 1000 | 500 x 500 | 500 x 250mm
- Corner Arc Screen Creates Creative Shapes:
  90° Right Angle, Round-corner Square
  Cylinder, and Wave (Inner & Outer Arcs)
- Easy Maintenance.

### **Mixed Cabinet Installations**

The height and the width of the cabinet can be customized by 500mm x 1000mm cabinets, 500mm x 500mm cabinets and 500mm x 250mm cabinets. With these three different sizes it makes creating a variety of creative shapes possible.



## **Easy Maintenance**



UslimII modules support magnetic front maintenance. Modules, receiving cards, and cables can be maintained from the front, greatly reducing labor and steel structure costs.



After opening the back cover, UslimII's modules, receiving cards and cables can be maintained from the rear.








Parameter	Value
Pixel Pitch	2.5mm
LED Type	3-in-1 SMD
Brightness	1000 cd/m² (nits)
Pixels Per Panel 4 sizes:	200 x 100px   200 x 200px   300 x 100px   200 x 400px
Pixel Density	409,600 pixels/m <sup>2</sup>
Weight Per Panel 4 sizes:	3.2kg (7.1 lbs) 5.6kg (12.3 lbs) 8.8kg (19.4 lbs) 10.5kg (23.1 lbs)
Module Size	W250mm x 250mm (9.8in x 9.8in)
Panel Size (mm) 4 sizes:	500 × 250 x 39.6   500 × 500 x 39.6 750 × 250 x 39.6   500 x 1000 x 39.6
Curve	0~+5° (Optional, standard is 0°)
Material	Die-cast Aluminum
Ingress Protection	IP50/IP10
Operating Temperature/Humidity	-10°~ +45° / 10~80%RH
Storage Temperature/Humidity	-20°~ +55° / 10~85%RH
Maintenance	Front & Rear
Horizontal / Vertical Viewing Angle	155° / 155°
Color Temperature	2000-9300K Adjustable
Brightness Control	Manual/Automatic
Contrast Ratio	5000:1
Input Power (Max/Typical)	480±10%W/m² / 160±10%W/m²
Processing Depth	14bit
Video Frame Rate	50/60 Hz
Refresh Rate	3840 Hz
Input Voltage	100~240VAC
Input Power Frequency	50~60 Hz
Mounting Configurations	Fixed, Floor-mounted, Hanging
Optional Mounting Configurations	Concave & Convex, Round Shape, Corner Shape

# Unilumin



## **USlimII 3.9**

#### **INDOOR SOLUTION**

- Three Standard Sizes of Cabinets: 500 x 1000 | 500 x 500 | 500 x 250mm
- Corner Arc Screen Creates Creative Shapes: 90° Right Angle, Round-corner Square Cylinder, and Wave (Inner & Outer Arcs)
- Easy Maintenance.

### **Mixed Cabinet Installations**

The height and the width of the cabinet can be customized by 500mm x 1000mm cabinets, 500mm x 500mm cabinets and 500mm x 250mm cabinets. With these three different sizes it makes creating a variety of creative shapes possible.



## **Easy Maintenance**



UslimII modules support magnetic front maintenance. Modules, receiving cards, and cables can be maintained from the front, greatly reducing labor and steel structure costs.



After opening the back cover, UslimII's modules, receiving cards and cables can be maintained from the rear.







Parameter	Value
Pixel Pitch	3.9mm
LED Type	3-in-1 SMD
Brightness	900 cd/m² (nits)
Pixels Per Panel 4 sizes:	128 x 64px 128 x 128px 192 x 64px 128 x 256px
Pixel Density	409,600 pixels/m²
Weight Per Panel 4 sizes:	3.2kg (7.1 lbs) 5.6kg (12.3 lbs) 8.8kg (19.4 lbs) 10.5kg (23.1 lbs)
Module Size	W250mm x 250mm (9.8in x 9.8in)
Panel Size (mm) 4 sizes:	500 × 250 x 39.6   500 × 500 x 39.6 750 × 250 x 39.6   500 x 1000 x 39.6
Curve	0~+5° (Optional, standard is 0°)
Material	Die-cast Aluminum
Ingress Protection	IP50/IP10
Operating Temperature/Humidity	-10°~ +45° / 10~80%RH
Storage Temperature/Humidity	-20°~ +55° / 10~85%RH
Maintenance	Front & Rear
Horizontal / Vertical Viewing Angle	155° / 155°
Color Temperature	2000-9300K Adjustable
Brightness Control	Manual/Automatic
Contrast Ratio	5000:1
Input Power (Max/Typical)	480±10%W/m² / 160±10%W/m²
Processing Depth	14bit
Video Frame Rate	50/60 Hz
Refresh Rate	3840 Hz
Input Voltage	100~240VAC
Input Power Frequency	50~60 Hz
Mounting Configurations	Fixed, Floor-mounted, Hanging
Optional Mounting Configurations	Concave & Convex, Round Shape, Corner Shape